

Anti-CREB5 Antibody [PCRP-CREB5-1G8] (A250809)

Specifications:

Name: Anti-CREB5 Antibody [PCRP-CREB5-1G8]

Description: Mouse monoclonal [PCRP-CREB5-1G8] antibody to CREB5.

Specificity: The ATF/CREB family consists of a series of transcription factors that function by binding to

the cAMP responsive element (CRE) palindromic octanucleotide, TGACCTCA. The best characterized members of this gene family include CREB-1, CREB-2 (also designated ATF-4), CRE-BPa, LZIP (also designated CREB-3 and Luman), CREM-2, ATF-1, ATF-2, ATF-3, ATF-5, ATF-6 and ATF-7. These transcription factors share terminal leucine zipper dimerization and basic DNA binding domains and are highly variable in their N-termini. Although each of the ATF/ CREB proteins bind CREs in their homodimeric form, they can also bind as heterodimers, both within the ATF/CREB family and with members of the AP-1 transcription factor family. Protein kinase A- mediated CREB phosphorylation induces association with a nuclear protein designated CBP (CREB-binding protein), which may represent a CREB coactivator. CRE-BPa is a nuclear protein that binds DNA as a

homodimer but can also form a heterodimer with ATF-2 or Jun.

Applications: Flow Cytometry, IF, WB

Recommended Dilutions: Flow Cytometry: 1-2 μg/million cells, IF: 1-2 μg/ml, WB: 1-2 μg/ml

Reactivity: Human

Cross Reactivity: This antibody is predicted to cross react with Mouse and Rat.

Immunogen: Recombinant full-length human CREB5 protein.

Host: Mouse

Clonality: Monoclonal

Clone ID: PCRP-CREB5-1G8

Isotype: IgG2b

Light Chains: kappa

Conjugate: Unconjugated

Purification: Protein A/G chromatography.

Concentration: 200 µg/ml

Product Form: Liquid

Formulation: Supplied in 10mM Phosphate Buffered Saline with 0.05% BSA and 0.05% Sodium Azide.

Storage: Shipped at 4°C. Upon delivery aliquot and store at -20°C. Avoid freeze / thaw cycles.



Anti-CREB5 Antibody [PCRP-CREB5-1G8] (A250809)

Specifications continued:

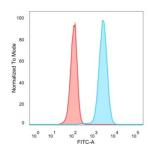
General Notes: This monoclonal antibody is also available in a different formulation without BSA and

Sodium Azide - Anti-CREB5 Antibody [PCRP-CREB5-1G8] - BSA and Azide free

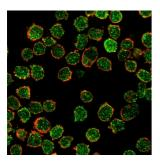
(A253989).

Disclaimer: This product is for research use only. It is not intended for diagnostic or therapeutic use.


Images:



Flow cytometric analysis of PFA fixed HeLa cells using Anti-CREB5 Antibody [PCRP-CREB5-1G8] followed by Goat Anti-Mouse IgG (CF® 488) (Blue). Unstained cells (red).



Immunofluorescent analysis of PFA fixed K562 cells stained with Anti-CREB5 Antibody [PCRP-CREB5-1G8] followed by Goat Anti-Mouse IgG (CF® 488) (Green). Counterstain is Phalloidin (Red).



Flow cytometric analysis of PFA fixed K562 cells using Anti-CREB5 Antibody [PCRP-CREB5-1G8] followed by Goat Anti-Mouse IgG (CF® 488) (Blue). Unstained cells (red).



Anti-CREB5 Antibody [PCRP-CREB5-1G8] (A250809)

Images continued:



Western blot analysis of HeLa cell lysate using Anti-CREB5 Antibody [PCRP-CREB5-1G8].