

Anti-TdT Antibody [DNTT/1453] - BSA and Azide free (A251531)

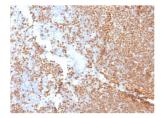
Specifications:

Name:	Anti-TdT Antibody [DNTT/1453] - BSA and Azide free
Description:	Mouse monoclonal [DNTT/1453] antibody to TdT.
Specificity:	Terminal deoxynucleotidyltransferase (TdT) is a DNA polymerase which catalyzes the addition of deoxyribonucleotides onto the 3 termini of DNA. The human TdT gene maps to chromosome 10q24.1 and encodes a 510 amino acid protein. Human TdT is synthesized as a single chain peptide that elicits a minor preference for incorporation of deoxyribonucleotides over ribonucleotides forming DNA strands. TdT is present in immature thymocytes, some bone marrow cells, transformed pre-B and pre-T cell lines, and leukemia cells.
Applications:	ELISA, IHC-P
Recommended Dilutions:	IHC-P: 1-2 μg/ml
Reactivity:	Human
Immunogen:	Recombinant fragment, around amino acids 52-192, of human DNTT protein. The exact sequence is proprietary.
Host:	Mouse
Clonality:	Monoclonal
Clone ID:	DNTT/1453
lsotype:	lgG1
Light Chains:	kappa
Conjugate:	Unconjugated
Purification:	Protein A/G chromatography.
Concentration:	1 mg/ml
Product Form:	Liquid
Formulation:	Supplied in 10mM Phosphate Buffered Saline; without Sodium Azide and carrier free.
Storage:	Shipped at 4°C. Upon delivery aliquot and store at -20°C. Avoid freeze / thaw cycles.
General Notes:	This monoclonal antibody is also available in a different formulation with BSA and Sodium Azide - Anti-TdT Antibody [DNTT/1453] (A248349).
Disclaimer:	This product is for research use only. It is not intended for diagnostic or therapeutic use.


antibodies

Anti-TdT Antibody [DNTT/1453] - BSA and Azide free (A251531)


Images:



Immunohistochemical analysis of formalin-fixed, paraffin-embedded human thymus using Anti-TdT Antibody [DNTT/1453].



Immunohistochemical analysis of formalin-fixed, paraffin-embedded human thymus using Anti-TdT Antibody [DNTT/1453].



Immunohistochemical analysis of formalin-fixed, paraffin-embedded human thymus using Anti-TdT Antibody [DNTT/1453].