

## Anti-Fibronectin Antibody [C6F10] - BSA and Azide free (A251765)

## Specifications:

Name: Anti-Fibronectin Antibody [C6F10] - BSA and Azide free

Description: Mouse monoclonal [C6F10] antibody to Fibronectin.

Applications: IP, WB, IF, IHC-P

Recommended Dilutions: IP: 1-2 μg / 500 μg protein lysate, WB: 1-2 μg/ml, IF: 1-2 μg/ml, IHC-P: 1-2 μg/ml

Reactivity: Human, Monkey, Porcine, Bovine, Equine, Avian, Amphibian

Immunogen: Human plasma fibronectin.

Host: Mouse

Clonality: Monoclonal

Clone ID: C6F10

Isotype: IgG1

Light Chains: kappa

Conjugate: Unconjugated

Purification: Protein A/G chromatography.

Concentration: 1 mg/ml

Product Form: Liquid

Formulation: Supplied in 10mM Phosphate Buffered Saline; without Sodium Azide and carrier free.

Storage: Shipped at 4°C. Upon delivery aliquot and store at -20°C. Avoid freeze / thaw cycles.

General Notes: This monoclonal antibody is also available in a different formulation with BSA and Sodium

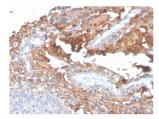
Azide - Anti-Fibronectin Antibody [C6F10] (A248583).

Disclaimer: This product is for research use only. It is not intended for diagnostic or therapeutic use.




## Anti-Fibronectin Antibody [C6F10] - BSA and Azide free (A251765)

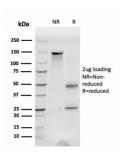
## Images:



Immunohistochemical analysis of formalin-fixed, paraffin-embedded human tonsil using Anti-Fibronectin Antibody [C6F10].



Immunohistochemical analysis of formalin-fixed, paraffin-embedded human tonsil using Anti-Fibronectin Antibody [C6F10].



SDS-PAGE analysis of Anti-Fibronectin Antibody [C6F10] under non-reduced and reduced conditions; showing intact IgG and intact heavy and light chains, respectively. SDS-PAGE analysis confirms the integrity and purity of the antibody.