

Anti-Myelin Basic Protein Antibody [MBP/4272] - BSA and Azide free (A252462)

Specifications:

Name: Anti-Myelin Basic Protein Antibody [MBP/4272] - BSA and Azide free

Description: Mouse monoclonal [MBP/4272] antibody to Myelin Basic Protein.

Specificity: This antibody recognizes an epitope loacted within amino acids 119-131 of MBP.

Applications: ELISA, IF, WB, IHC-P

Recommended Dilutions: IF: 1-2 μg/ml, WB: 1-2 μg/ml, IHC-P: 1-2 μg/ml

Reactivity: Human, Bovine, Rat

Cross Reactivity: This antibody reacts weakly with Rabbit. It does not cross react with Guinea Pig.

Immunogen: Bovine MBP.

Epitope: a.a. 119-131

Host: Mouse

Clonality: Monoclonal

Clone ID: MBP/4272

Isotype: IgG1

Conjugate: Unconjugated

Purification: Protein A/G chromatography.

Concentration: 1 mg/ml

Product Form: Liquid

Formulation: Supplied in 10mM Phosphate Buffered Saline; without Sodium Azide and carrier free.

Storage: Shipped at 4°C. Upon delivery aliquot and store at -20°C. Avoid freeze / thaw cycles.

General Notes: This monoclonal antibody is also available in a different formulation with BSA and Sodium


Azide - Anti-Myelin Basic Protein Antibody [MBP/4272] (A249282).

Disclaimer: This product is for research use only. It is not intended for diagnostic or therapeutic use.

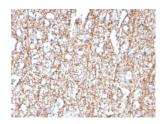


Anti-Myelin Basic Protein Antibody [MBP/4272] - BSA and Azide free (A252462)

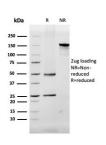
Images:



Immunohistochemical analysis of formalin-fixed, paraffin-embedded human brain using Anti-Myelin Basic Protein Antibody [MBP/4272].



Immunohistochemical analysis of formalin-fixed, paraffin-embedded human brain using Anti-Myelin Basic Protein Antibody [MBP/4272].



SDS-PAGE analysis of Anti-Myelin Basic Protein Antibody [MBP/4272] under non-reduced and reduced conditions; showing intact IgG and intact heavy and light chains, respectively. SDS-PAGE analysis confirms the integrity and purity of the antibody.



Western blot analysis of U87 cell lysate using Anti-Myelin Basic Protein Antibody [MBP/4272].