

Anti-Nucleolin Antibody [SPM614] - BSA and Azide free (A252664)

Specifications:

Name: Anti-Nucleolin Antibody [SPM614] - BSA and Azide free

Description: Mouse monoclonal [SPM614] antibody to Nucleolin.

Specificity: This antibody recognizes a protein of ~76kDa, which is identified as Nucleolin (NCL). It is

the major nucleolar phosphoprotein of growing eukaryotic cells. NCL is located mainly in dense fibrillar regions of the nucleolus. It is found associated with intranucleolar chromatin and pre-ribosomal particles. Human NCL gene consists of 14 exons with 13 introns and spans approximately 11kb. It induces chromatin decondensation by binding to histone H1. It is thought to play a role in pre-rRNA transcription and ribosome assembly. This MAb can be used to stain the nucleoli in cell or tissue preparations and can be used as a marker of the nucleoli in subcellular fractions. It produces a speckled pattern in the nuclei of cells of normal and malignant cells and may be used to stain the nucleoli of cells in fixed or frozen

tissue sections. It can be used with paraformaldehyde fixed frozen tissue or cell

preparations and formalin fixed, paraffin-embedded tissue sections.

Applications: Flow Cytometry, IF, WB, IHC-P

Recommended Dilutions: Flow Cytometry: 0.5-1 μg/million cells, IF: 1-4 μg/ml, WB: 1-2 μg/ml, IHC-P: 1-2 μg/ml

Reactivity: Human

Cross Reactivity: This antibody does not cross react with Mouse, Rat, or Bovine.

Immunogen: Recombinant full-length human NCL protein.

Host: Mouse

Clonality: Monoclonal

Clone ID: SPM614

Isotype: IgG1

Light Chains: kappa

Conjugate: Unconjugated

Purification: Protein A/G chromatography.

Concentration: 1 mg/ml

Product Form: Liquid

Formulation: Supplied in 10mM Phosphate Buffered Saline; without Sodium Azide and carrier free.

Storage: Shipped at 4°C. Upon delivery aliquot and store at -20°C. Avoid freeze / thaw cycles.



Anti-Nucleolin Antibody [SPM614] - BSA and Azide free (A252664)

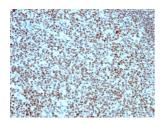
Specifications continued:

General Notes: This monoclonal antibody is also available in a different formulation with BSA and Sodium

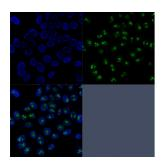
Azide - Anti-Nucleolin Antibody [SPM614] (A249484).

Disclaimer: This product is for research use only. It is not intended for diagnostic or therapeutic use.

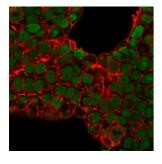
Images:



Immunohistochemical analysis of formalin-fixed, paraffin-embedded human tonsil using Anti-Nucleolin Antibody [SPM614].



Immunofluorescent analysis of HeLa cells stained with Anti-Nucleolin Antibody [SPM614] (CF® 647R) (Green). Nuclei are counter stained with DAPI (Blue).

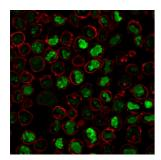


Immunofluorescent analysis of PFA fixed MCF-7 cells stained with Anti-Nucleolin Antibody [SPM614] followed by Goat Anti-Mouse IgG (CF® 488) (Green). Membrane is stained with Phalloidin-CF® 640.



Anti-Nucleolin Antibody [SPM614] - BSA and Azide free (A252664)

Images continued:



Immunofluorescent analysis of PFA fixed K562 cells stained with Anti-Nucleolin Antibody [SPM614] followed by Goat Anti-Mouse IgG (CF® 488) (Green). Membrane is stained with Phalloidin-CF® 640.