

Anti-CD20 Antibody [IGEL/773] - BSA and Azide free (A253775)

Specifications:

Name: Anti-CD20 Antibody [IGEL/773] - BSA and Azide free

Description: Mouse monoclonal [IGEL/773] antibody to CD20.

Specificity: This antibody recognizes a protein of 30-33kDa, which is identified as CD20. It is a non-lg

differentiation antigen of B-cells and its expression is restricted to normal and neoplastic B-cells, being absent from all other leukocytes and tissues. CD20 is expressed by pre B-cells and persists during all stages of B-cell maturation but is lost upon terminal

differentiation into plasma cells. This MAb can be used for immunophenotyping of leukemia and malignant cells, B lymphocyte detection in peripheral blood and B cell localization in tissues. It reacts with the majority of B-cells present in peripheral blood and lymphoid tissues and their derived lymphomas. In lymphoid tissue, germinal center blasts and B-immunoblasts are particularly reactive. It is a reliable antibody for ascribing a B-cell phenotype in known lymphoid tissues. Rarely, CD20-positive T-cell lymphomas have been reported. Reactivity has also been noted with Reed-Sternberg cells in cases of Hodgkin s

disease, particularly of lymphocyte predominant type.

Applications: Flow Cytometry, IF, IHC-P

Recommended Dilutions: Flow Cytometry: 1-2 μg/million cells, IF: 1-2 μg/ml, IHC-P: 1-2 μg/ml

Reactivity: Human

Immunogen: Recombinant full-length human MS4A1 protein.

Host: Mouse

Clonality: Monoclonal

Clone ID: IGEL/773

Isotype: IgG2a

Light Chains: kappa

Conjugate: Unconjugated

Purification: Protein A/G chromatography.

Concentration: 1 mg/ml

Product Form: Liquid

Formulation: Supplied in 10mM Phosphate Buffered Saline; without Sodium Azide and carrier free.

Storage: Shipped at 4°C. Upon delivery aliquot and store at -20°C. Avoid freeze / thaw cycles.



Anti-CD20 Antibody [IGEL/773] - BSA and Azide free (A253775)

Specifications continued:

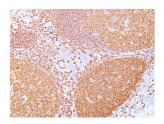
General Notes:

This monoclonal antibody is also available in a different formulation with BSA and Sodium Azide - Anti-CD20 Antibody [IGEL/773] (A250595).

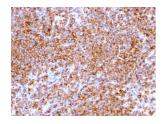
Disclaimer:

This product is for research use only. It is not intended for diagnostic or therapeutic use.


Images:




Immunohistochemical analysis of formalin-fixed, paraffin-embedded human tonsil using Anti-CD20 Antibody [IGEL/773].



Immunohistochemical analysis of formalin-fixed, paraffin-embedded human lymphoma using Anti-CD20 Antibody [IGEL/773].



Flow cytometric analysis of Raji cells using Anti-CD20 Antibody [IGEL/773] followed by Goat Anti-Mouse IgG (CF® 488) (Blue). Isotype Control (Red).



SDS-PAGE analysis of Anti-CD20 Antibody [IGEL/773] under non-reduced and reduced conditions; showing intact IgG and intact heavy and light chains, respectively. SDS-PAGE analysis confirms the integrity and purity of the antibody.