

## Anti-CD40 Antibody [C40/4826R] - BSA and Azide free (A253881)


Specifications:

Name:	Anti-CD40 Antibody [C40/4826R] - BSA and Azide free
Description:	Recombinant rabbit monoclonal [C40/4826R] antibody to CD40.
Applications:	ELISA, IHC-P
Recommended Dilutions:	IHC-P: 1-2 µg/ml
Reactivity:	Human
Immunogen:	Recombinant fragment, around amino acids 29-107, of human CD40 protein. The exact sequence is proprietary.
Host:	Rabbit
Clonality:	Monoclonal
Clone ID:	C40/4826R
lsotype:	lgG1
Light Chains:	карра
Conjugate:	Unconjugated
Purification:	Protein A/G chromatography.
Concentration:	1 mg/ml
Product Form:	Liquid
Formulation:	Supplied in 10mM Phosphate Buffered Saline; without Sodium Azide and carrier free.
Storage:	Shipped at 4°C. Upon delivery aliquot and store at -20°C. Avoid freeze / thaw cycles.
General Notes:	This monoclonal antibody is also available in a different formulation with BSA and Sodium Azide - Anti-CD40 Antibody [C40/4826R] (A250701).
Disclaimer:	This product is for research use only. It is not intended for diagnostic or therapeutic use.

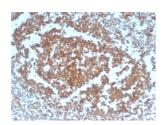
## antibodies

## Anti-CD40 Antibody [C40/4826R] - BSA and Azide free (A253881)

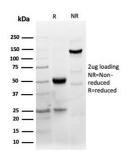
Images:



Immunohistochemical analysis of formalin-fixed, paraffin-embedded human tonsil using Anti-CD40 Antibody [C40/4826R].



Immunohistochemical analysis of formalin-fixed, paraffin-embedded human tonsil using Anti-CD40 Antibody [C40/4826R].



SDS-PAGE analysis of Anti-CD40 Antibody [C40/4826R] under non-reduced and reduced conditions; showing intact IgG and intact heavy and light chains, respectively. SDS-PAGE analysis confirms the integrity and purity of the antibody.