

Anti-GABA-RB (phospho Ser434) Antibody (A93771)

Specifications:

Name: Anti-GABA-RB (phospho Ser434) Antibody

Description: Rabbit polyclonal antibody to GABA-RB (phospho Ser434).

Specificity: This antibody detects endogenous levels of GABA-RB only when phosphorylated at Ser434.

Applications: WB, IHC, ELISA

Recommended Dilutions: IHC: 1:50-1:100, ELISA: 1:1000

Reactivity: Human, Mouse, Rat

Immunogen: Synthetic peptide derived from human GABA-RB around the phosphorylation site of Ser434

(amino acids 401-450).

Host: Rabbit

Clonality: Polyclonal

Isotype: IgG

Conjugate: Unconjugated

Purification: Purified from rabbit serum by antigen affinity chromatography using the immunizing

phospho peptide.

Molecular Weight: 54kDa

Product Form: Liquid

Formulation: Supplied in Phosphate Buffered Saline (without Mg2+ and Ca2+), pH 7.4, with 150mM

NaCl, 0.02% Sodium Azide, and 50% Glycerol.

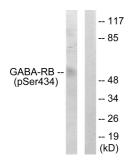
Storage: Shipped at 4°C. Upon delivery aliquot and store at -20°C. Avoid freeze / thaw cycles.

Disclaimer: This product is for research use only. It is not intended for diagnostic or therapeutic use.

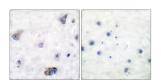


Anti-GABA-RB (phospho Ser434) Antibody (A93771)


Images:



Western blot analysis of lysates from COS7 cells using Anti-GABA-RB (phospho Ser434) Antibody. The right hand lane represents a negative control, where the antibody is blocked by the immunising peptide.



Immunohistochemical analysis of paraffin-embedded human brain using Anti-GABA-RB (phospho Ser434) Antibody. The right hand panel represents a negative control, where the antibody was pre-incubated with the immunising peptide.



Western blot analysis of various cells using Anti-GABA-RB (phospho Ser434) Antibody.