

Anti-E2F4 (acetyl Lys96) Antibody (A94507)

Specifications:

Name: Anti-E2F4 (acetyl Lys96) Antibody

Description: Rabbit polyclonal antibody to E2F4 (acetyl Lys96).

Specificity: This antibody detects endogenous levels of E2F4 protein only when acetylated at Lys96.

Applications: WB, ELISA

Recommended Dilutions: WB: 1:500-1:1000, ELISA: 1:10000

Reactivity: Human, Mouse, Rat

Immunogen: Synthetic Acetyl-peptide derived from human E2F4 around the Acetylation site of Lys96

(amino acids 61-110).

Host: Rabbit

Clonality: Polyclonal

Isotype: IgG

Conjugate: Unconjugated

Purification: Purified from rabbit serum by antigen affinity chromatography using the immunizing

acetylated peptide.

Molecular Weight: 43kDa

Product Form: Liquid

Formulation: Supplied in Phosphate Buffered Saline (without Mg2+ and Ca2+), pH 7.4, with 150mM

NaCl, 0.02% Sodium Azide, and 50% Glycerol.


Storage: Shipped at 4°C. Upon delivery aliquot and store at -20°C. Avoid freeze / thaw cycles.

Disclaimer: This product is for research use only. It is not intended for diagnostic or therapeutic use.




Anti-E2F4 (acetyl Lys96) Antibody (A94507)


Images:



Western blot analysis of lysate from L929 cells using Anti-E2F4 (acetyl Lys96) Antibody.



Western blot analysis of L929, Jurkat cells using Anti-E2F4 (acetyl Lys96) Antibody.



Western blot analysis of L929 cells using Anti-E2F4 (acetyl Lys96) Antibody.