

## Anti-HDAC5 (phospho Ser259) Antibody (A94815)

## Specifications:

Name: Anti-HDAC5 (phospho Ser259) Antibody

Description: Rabbit polyclonal antibody to HDAC5 (phospho Ser259).

Specificity: This antibody detects endogenous levels of HDAC5 only when phosphorylated at Ser259.

Applications: WB, ELISA

Recommended Dilutions: WB: 1:500-1:1000, IHC: 1:50-1:100, ELISA: 1:20000

Reactivity: Human, Mouse

Immunogen: Synthetic peptide derived from human HDAC5 around the phosphorylation site of Ser259

(amino acids 225-274).

Host: Rabbit

Clonality: Polyclonal

Isotype: IgG

Conjugate: Unconjugated

Purification: Purified from rabbit serum by antigen affinity chromatography using the immunizing

phospho peptide.

Molecular Weight: 121kDa

Product Form: Liquid

Formulation: Supplied in Phosphate Buffered Saline (without Mg2+ and Ca2+), pH 7.4, with 150mM

NaCl, 0.02% Sodium Azide, and 50% Glycerol.

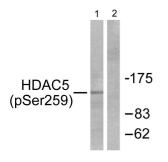
Storage: Shipped at 4°C. Upon delivery aliquot and store at -20°C. Avoid freeze / thaw cycles.

Disclaimer: This product is for research use only. It is not intended for diagnostic or therapeutic use.




## Anti-HDAC5 (phospho Ser259) Antibody (A94815)

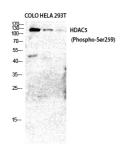
## Images:



Western blot analysis of lysates from HepG2 cells using Anti-HDAC5 (phospho Ser259) Antibody. The right hand lane represents a negative control, where the antibody is blocked by the immunising peptide.



Western blot analysis of HepG2 cells using Anti-HDAC5 (phospho Ser259) Antibody.



Western blot analysis of COLO HELA 293T cells using Anti-HDAC5 (phospho Ser259) Antibody.