

## **Anti-GCSm-gamma Antibody (A95081)**

#### Specifications:

Name: Anti-GCSm-gamma Antibody

Description: Rabbit polyclonal antibody to GCSm-gamma.

Applications: WB, IHC, ELISA

Recommended Dilutions: WB: 1:500-1:1000, IHC: 1:50-1:100, ELISA: 1:10000

Reactivity: Human, Mouse, Rat

Immunogen: Synthetic peptide derived from human GCSm-gamma (amino acids 42-91).

Host: Rabbit

Clonality: Polyclonal

Isotype: IgG

Conjugate: Unconjugated

Purification: Purified from rabbit serum by antigen affinity chromatography using the immunizing peptide.

Molecular Weight: 30kDa

Product Form: Liquid

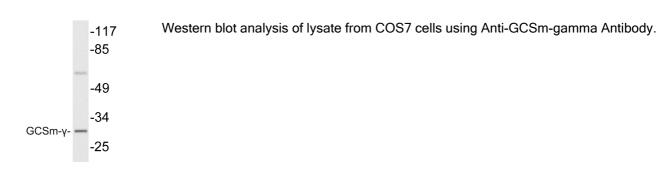
Formulation: Supplied in Phosphate Buffered Saline (without Mg2+ and Ca2+), pH 7.4, with 150mM

NaCl, 0.02% Sodium Azide, and 50% Glycerol.

Storage: Shipped at 4°C. Upon delivery aliquot and store at -20°C. Avoid freeze / thaw cycles.

Disclaimer: This product is for research use only. It is not intended for diagnostic or therapeutic use.

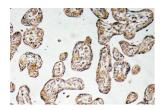
#### Images:






# **Anti-GCSm-gamma Antibody (A95081)**


### Images continued:



Immunohistochemical analysis of paraffin-embedded human prostate carcinoma tissue using Anti-GCSm-gamma Antibody.



Western blot analysis of various cells using Anti-GCSm-gamma Antibody.



Western blot analysis of COS7 cells using Anti-GCSm-gamma Antibody.