

## **Anti-eNOS Antibody (A98170)**

### Specifications:

Name: Anti-eNOS Antibody

Description: Rabbit polyclonal antibody to eNOS.

Applications: WB, ELISA

Recommended Dilutions: WB: 1:500-1:1000, ELISA: 1:40000

Reactivity: Human, Mouse, Rat

Immunogen: Synthetic peptide derived from human eNOS (amino acids 1144-1193).

Host: Rabbit

Clonality: Polyclonal

Isotype: IgG

Conjugate: Unconjugated

Purification: Purified from rabbit serum by antigen affinity chromatography using the immunizing peptide.

Molecular Weight: 133kDa

Product Form: Liquid


Formulation: Supplied in Phosphate Buffered Saline (without Mg2+ and Ca2+), pH 7.4, with 150mM

NaCl, 0.02% Sodium Azide, and 50% Glycerol.

Storage: Shipped at 4°C. Upon delivery aliquot and store at -20°C. Avoid freeze / thaw cycles.

Disclaimer: This product is for research use only. It is not intended for diagnostic or therapeutic use.

#### Images:




Western blot analysis of lysates from Jurkat cells, treated with Insulin 0.01U/ml 15' using Anti-eNOS Antibody. The right hand lane represents a negative control, where the antibody is blocked by the immunising peptide.




# **Anti-eNOS Antibody (A98170)**

### Images continued:



Western blot analysis of HepG2 cells using Anti-eNOS Antibody.



Western blot analysis of HepG2 cells using Anti-eNOS Antibody.



Immunohistochemical analysis of paraffin-embedded human brain using Anti-eNOS Antibody 1:100 (4°C overnight). The right hand panel represents a negative control, where the antibody was pre-incubated with the immunising peptide.