

Anti-YAP Antibody (A98417)

Specifications:

Name: Anti-YAP Antibody

Description: Rabbit polyclonal antibody to YAP.

Applications: WB, ELISA

Recommended Dilutions: WB: 1:500-1:1000, ELISA: 1:5000

Reactivity: Human, Mouse, Rat

Immunogen: Synthetic peptide derived from human YAP (amino acids 281-330).

Host: Rabbit

Clonality: Polyclonal

Isotype: IgG

Conjugate: Unconjugated

Purification: Purified from rabbit serum by antigen affinity chromatography using the immunizing peptide.

Molecular Weight: 48kDa

Product Form: Liquid

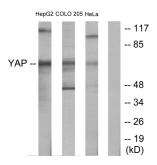
Formulation: Supplied in Phosphate Buffered Saline (without Mg2+ and Ca2+), pH 7.4, with 150mM

NaCl, 0.02% Sodium Azide, and 50% Glycerol.

Storage: Shipped at 4°C. Upon delivery aliquot and store at -20°C. Avoid freeze / thaw cycles.

Disclaimer: This product is for research use only. It is not intended for diagnostic or therapeutic use.

Images:




Western blot analysis of lysates from HeLa, HepG and COLO205 cells using Anti-YAP Antibody. The right hand lane represents a negative control, where the antibody is blocked by the immunising peptide.




Anti-YAP Antibody (A98417)

Images continued:



Western blot analysis of various cells using Anti-YAP Antibody.



Western blot analysis of COLO205 cells using Anti-YAP Antibody.



Immunohistochemical analysis of paraffin-embedded human uterus tissue using Anti-YAP Antibody at 1:200 (4°C overnight). Negative control was secondary antibody only.