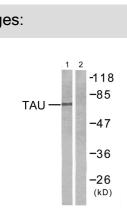


Anti-Tau Antibody (A98434)

Specifications:

Anti-Tau Antibody
Rabbit polyclonal antibody to Tau.
WB, ELISA
WB: 1:500-1:1000, ELISA: 1:20000
Human, Mouse, Rat
Synthetic peptide derived from human Tau (amino acids 496-545).
Rabbit
Polyclonal
IgG
Unconjugated
Purified from rabbit serum by antigen affinity chromatography using the immunizing peptide.
78kDa
Liquid
Supplied in Phosphate Buffered Saline (without Mg2+ and Ca2+), pH 7.4, with 150mM NaCl, 0.02% Sodium Azide, and 50% Glycerol.
Shipped at 4°C. Upon delivery aliquot and store at -20°C. Avoid freeze / thaw cycles.
This product is for research use only. It is not intended for diagnostic or therapeutic use.

Images:




Western blot analysis of lysates from mouse brain using Anti-Tau Antibody. The right hand lane represents a negative control, where the antibody is blocked by the immunising peptide.

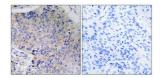
antibodies

Anti-Tau Antibody (A98434)

Images continued:



Western blot analysis of various cells using Anti-Tau Antibody.



Immunohistochemical analysis of paraffin-embedded human lung cancer using Anti-Tau Antibody 1:100 (4°C overnight). The right hand panel represents a negative control, where the antibody was pre-incubated with the immunising peptide.